SOUL CONSCIOUSNESS LAB®

HYPNO THERAPY SUPER COURSE

23-30 JANUARY 2023

RESIDENTIAL & ONLINE TRAINING

WORLD'S NO.1

PROFESSIONAL HYPNOSIS TRAINING NGH USA HYPNOSIS CERTIFICATION



BECOME A

NATIONAL GUILD OF HYPNOTISTS CERTIFIED

CONSULTING HYPNOTIST

8

MASTER HYPNOTHERAPIST



Trainer MRS. RASHHI SHARMA

PROGRAM DETAILS

NGH USA ADVANCED LEVEL HYPNOSIS CERTIFICATION

OPTION-2

GET THE WORLD'S NO.1 HYPNOSIS CERTIFICATION

ONLINE AS WELL!

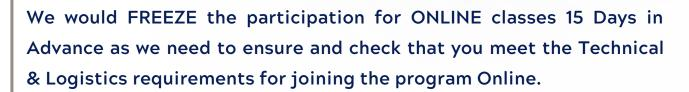


YES! YOU CAN TAKE OUR COURSES LIVE ONLINE BY PARTICIPATING IN A LIVE OFFLINE CLASS AT OUR CENTER FROM YOUR HOME OR OFFICE ON YOUR COMPUTER AND GET YOUR HYPNOSIS CERTIFICATION!

JOIN ONLINE ALONG WITH THE LIVE OFFLINE CLASS

Please check our Information Brochure for Joining the NGH 8 days program Online along with the Live Offline Classes!

There are special requirements and terms and conditions to be met for joining the training Program from your Home or Office.



This unique training <u>meets NGH "hands-on" requirements</u> since the state-of-the-art technology actually places the student in class to participate in discussions, and also to demonstrate his or her ability to do what is learned in class, all through on-line interactive video."





WHO CAN ATTEND ONLINE?

NGH USA ADVANCED LEVEL HYPNOSIS CERTIFICATION

ONLY STUDENTS WHO ARE NOT LIVING IN INDIA

OR

IF LIVING IN INDIA YOU MUST HAVE VERY VALID REASONS FOR YOUR INABILITY TO JOIN THE PROGRAM ONSITE.



THE FEES FOR THE ONLINE PROGRAM ARE DIFFERENT THAN THE OFFLINE PROGRAM. THIS IS DUE TO THE FACT THAT ONLINE TRAINING ALONG WITH OFFLINE NEEDS EXTRA SPECIAL SETUP, TOOLS, TIME TO CHECK WITH YOU, & FOR YOUR CONVINIENCE!





Learn Hypnosis Online - Get the Professional "Hands-On" Training You Want from Your Home or Office

Participate from your home or office and get the professional training you want without incurring travel and lodging charges!

- Camera placement gives you a "front row seat." You will see the instructor and we can see you.
- Really hands on because you can practice at the same time the class does with a practice partner of your choosing.
- Your practice of the technique can be viewed by the instructor, just like with the students in class. So you can learn what you are doing right and the instructor can help you make immediate adjustments if necessary.
- Totally interactive. If you have questions you can ask them and get them answered just like any other student in the class.



COMPUTER AND INTERNET REQUIREMENTS TO TAKE THIS CLASS.

Internet Connection:

High Speed Internet

System Requirements:

Desktop or Laptop computers only (Tablets, IPads or cellphones are not acceptable.) (Must have Webcam capabilities)

Printer & Scanner

Have within reach to print out class handouts

Webcam & Headset

You need a very good webcam & Headset OR a Conference Speaker

Software

Must be able to use Zoom:

MS Word

Adobe Reader

Operating System


Windows 7 or newer

Web Browser (free online)

Mozilla Firefox (latest version)
Google Chrome (latest version)

**It is generally required that you enroll for online participation at least 4 weeks in advance of the course start date, this will enable us to check out your internet connection and computer equipment.

SPECIAL REQUIREMENT



You MUST arrange for a Practice Partner at your end.
The Practice Partner is needed for you to do hypnosis Practice

It works best if you can find someone else who would like to take the course along with you.

REQUIRED If You Are the <u>Only Online Student</u> (Requirement Is Waived When There Are Two Or More Online Students:

This requirement is waived for online students when there are two or more students online. In that case the two students will work together online.

A volunteer to practice with from 11:00 am - 12:00 pm and 5:00 pm - 6:30 pm daily (IST).

Information for Online Students

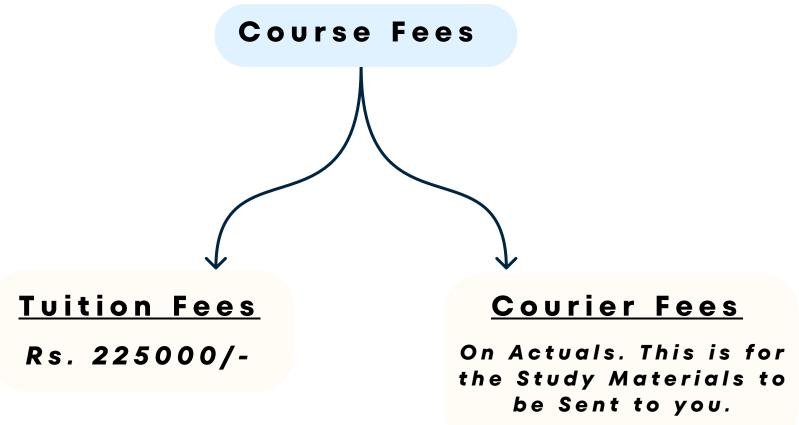
Even though our Live Online version of our course are interactive and hands on, there are some special consideration that each Online student needs to be aware of. Here are some additional information that will be useful to the Online student or individual who are considering going through the course this way.

- Keep in mind that you are expected to participate in the class just like the in-class students do.
- You are expected to attend the entire course.
- You will be doing the same work, including reading, practicing, and answering questions.
- To successfully participate in the course, you are expected to provide a practice partner every day. A volunteer to practice with from 11:00 am - 12:00 pm and 5:00 pm - 6:30 pm daily (IST). It works best if you can find someone else who would like to take the course along with you.
- It is your responsibility to ensure that you are not disturbed during the course.
- In the event that you have any technical difficulties call our office immediately, we will record any portion of the course that you may have missed while you were having difficulty and make that portion of the class available to you.
- You will need to set up a meeting with our technical staff before the start of the class to ensure that your camera and computer is working properly.
- As they say, "Patience is a virtue." Sometimes unexpected technical problems can arise, although unlikely. If this happens, like we said above, we will make sure that you have all of the material that you need, and to get everything that you need from the course.
- Online courses such as this are not for everyone. It is best suited for those who are comfortable with computers and are generally able to keep themselves on task.
- We encourage you to participate in the class just as if you were sitting with us on site. If you have questions you have the right to get your questions answered just as much as any other student. We intend to take very good care of you during the class. As we like to say, "We believe that our success comes from your success!"

PROGRAM DATES & FEES JAN 2023



23 January to 30th January 2023



Note: This is valid for the Jan2023 Program Only. Additional NGH Training material will be charged extra.

